

Regional Distribution Center

5408 Express Avenue - Shafter, CA 93263

Q4 2023 Delivery

Another Quality Development By:

1,058,373 SF

1,388,233 SF





Wesley M. McDonald wesley.mcdonald@asuassociates.com D 661.599.2134

License No. 01511739



thawke@stratarealty.com D 951.280.1733 License No. 01403432

Property Details

• Address	5408 Express Avenue, Shafter, CA 93263
Location	Adjacent to Wonderful Industrial Park
Building Size	1,058,373 SF Expandable to 1,388,233 SF
Site	59.17 Net Acres Expandable to 72.11 Acres
Construction	Concrete Tilt-Up
 Jurisdiction 	Kern County, City of Shafter
Office Build-To-Suit	First Floor - 5,000 SF Second Floor - 5,000 SF
Clear Height	40' Clear 48' Roof Deck Height
Dock Doors	214 - 9' x 10' Dock High Doors
Drive-In Doors	4 - 12' x 14' Grade Level Doors
Column Spacing	Loading Bays 60' x 60' Interior Bays 56' x 60'
Fire Suppression	ESFR with K25.2 Heads, 50 PSI
Truck Court	198' - 333' (4,000 PSI Concrete) 4 Gated Entrances
Total Parking	266 Auto Stalls - Expandable to 409 645 Trailer Stalls - Expandable to 1,200
Expansion For Trailer Parking 	Additional 12.94 Acres Available for 555 Trailer Stalls
Storage	44 Box Trailer (10' x 40')
Lease Rate	Call Brokers For Details



Utilities

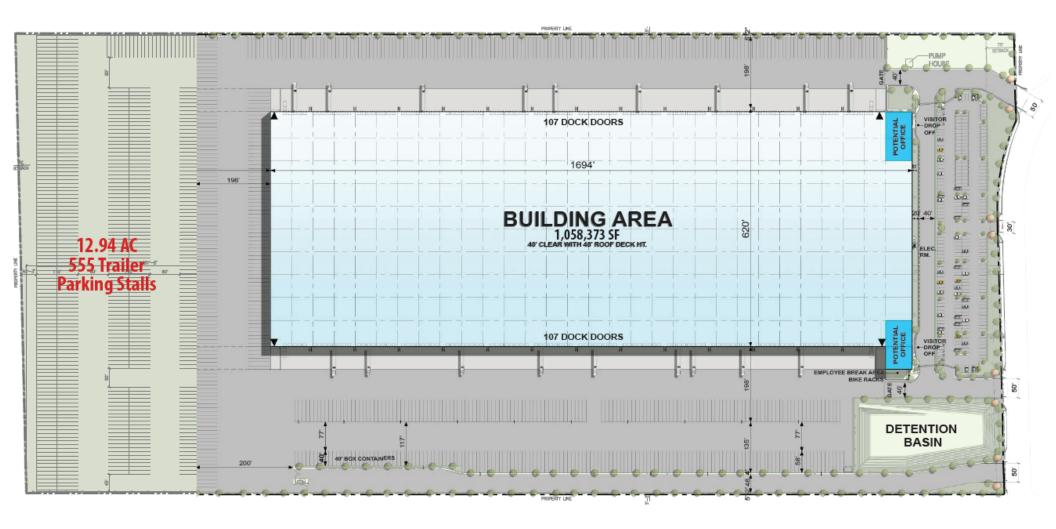
.

•

- Water City of Shafter
 - Sewer City of Shafter
 - Gas Southern California Gas Company
- **Electricity** Pacific Gas & Electric

Site Plan

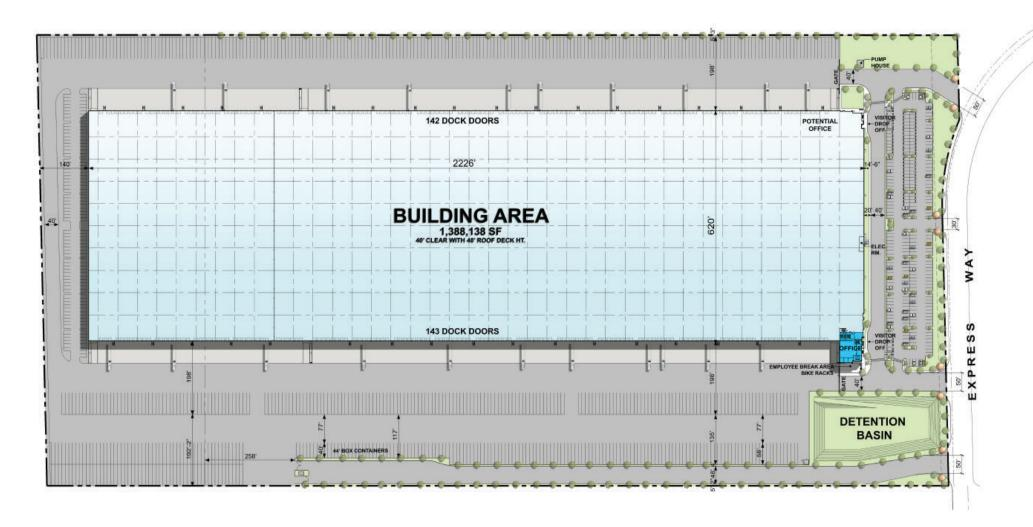
WEST BELTWAY



Shafter Regional Distribution Center

Alternative Site Plan

WEST BELTWAY

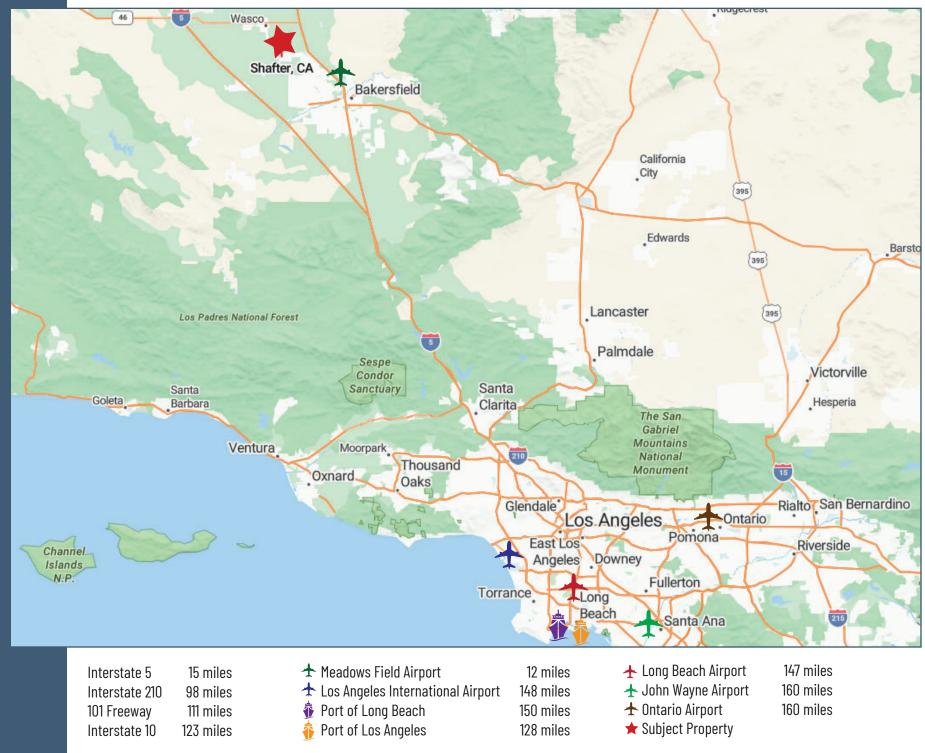


Shafter Regional Distribution Center

Neighborhood Map



Shafter Regional Distribution Center



The information contained herein was obtained from third parties, and it has not been independently verified by the real estate brokers. Buyers/tenants should have the experts of their choice inspect the property and verify all information. Real estate brokers are not qualified to act as or select experts to legal, tax, environment, building construction, soil-drainage or other such matters.